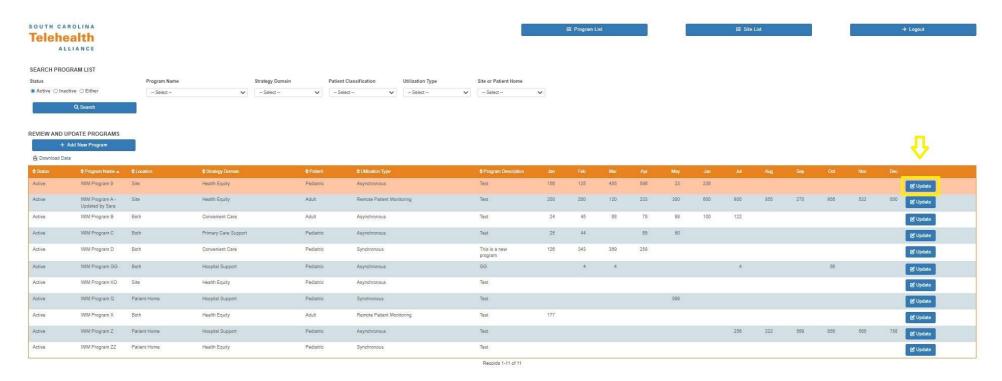


Data Submission Portal User Guide

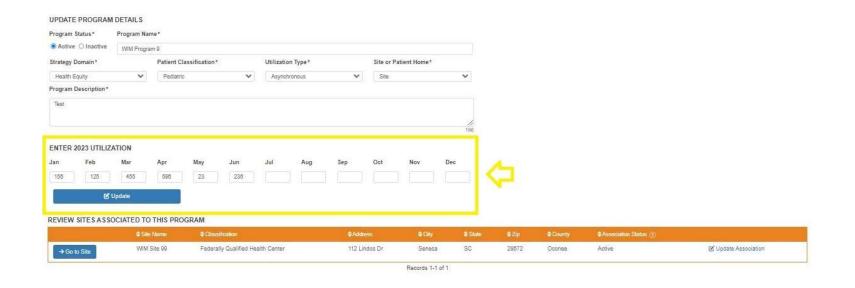
How to: Enter utilization for each telehealth program, edit program and site details

Step 1: Upon login you will be directed to the Program List page. Click the Update button on the far right to be directed to the Program Home page where you can enter utilization for the first program. This page will open in a new tab and your search results will remain available on the original tab you searched from.





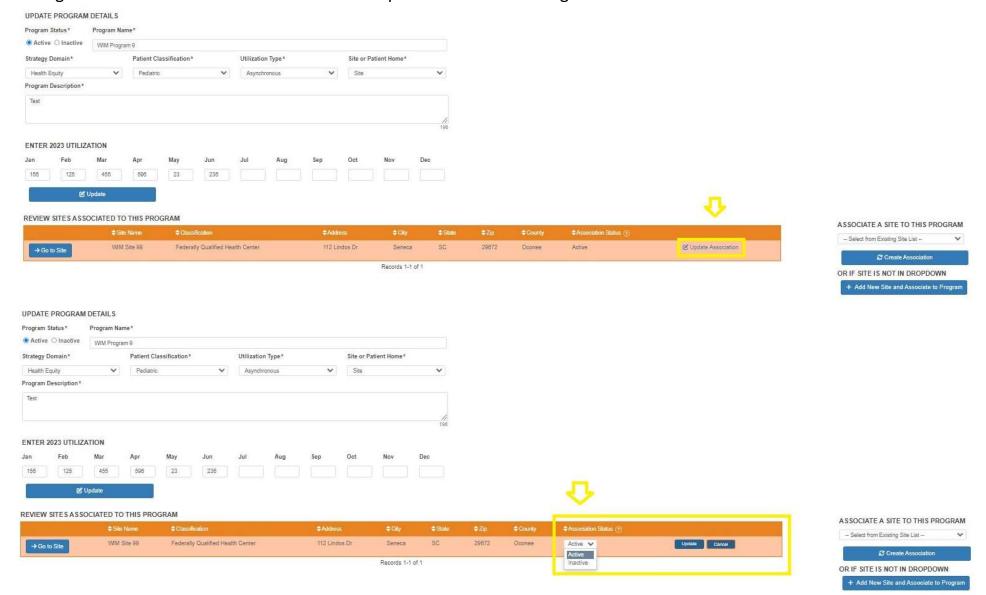
Step 2: Once on the Program Home page, enter utilization for the program using the fields below each month. Click the Update button when finished.





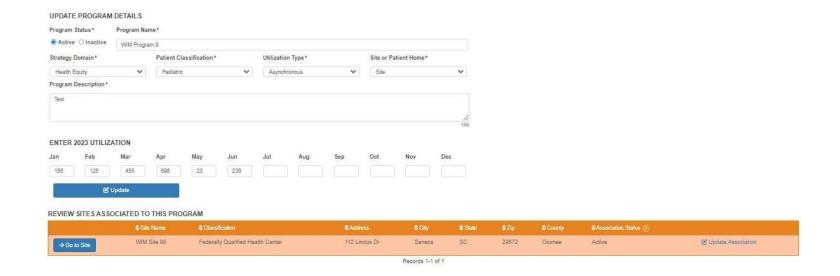


Step 3: Review site associations. If one of the sites listed no longer participates in the program, click Update Association and change the Association Status to Inactive. Click Update to save the change.





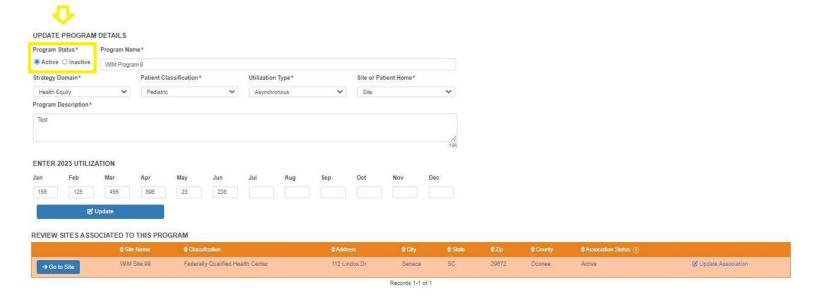
If a site is missing from the list, use the site list dropdown on the far right to see if the site already exists in the portal. If it does, select the site and click the Create Association button down below. If it does not, add a new site using the Add New Site and Associate to Program button at the bottom.







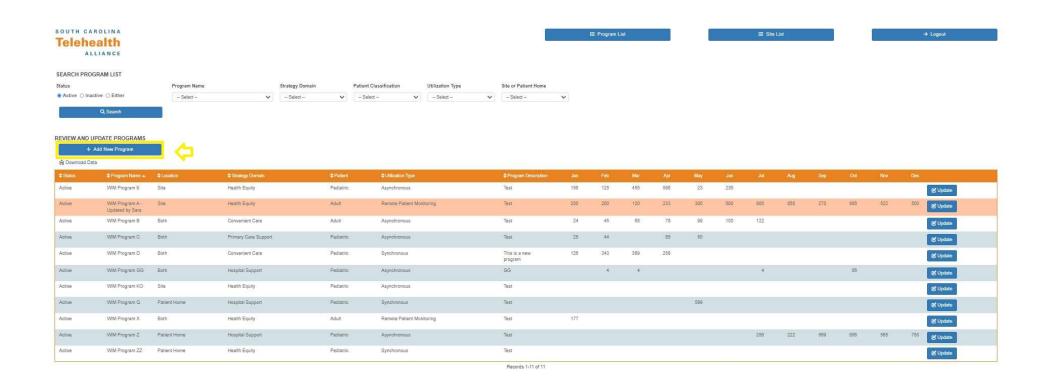
Step 4: Return to the Program List (the original tab from where you first searched). Repeat steps 1-3 until all programs on the Program List have been reviewed. Inactivate any programs that no longer exist by changing the Program Status to Inactive. Click the Update button when finished.







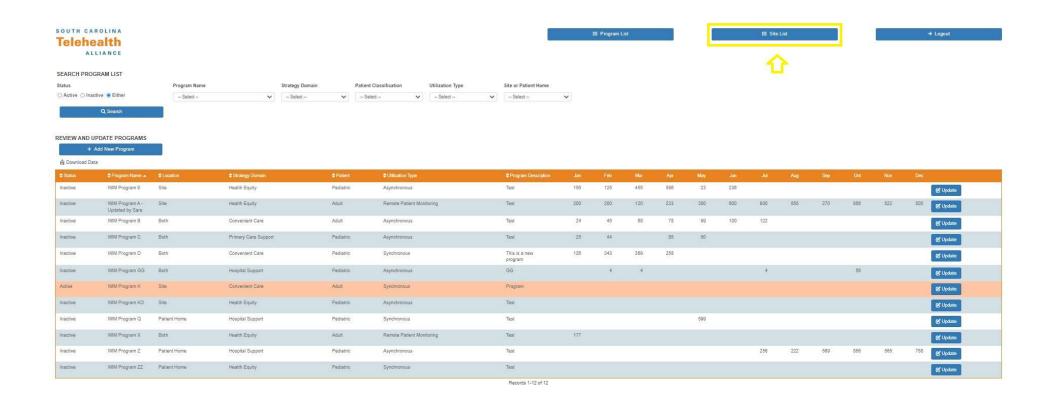
Step 5: Add additional programs by clicking the Add New Program button on the Program List page and filling out all required fields. After creating the program, you will be prompted to associate an existing site or add a new site to the portal.





How to: Review sites for address changes

Step 1: Click the Site List button located at the top of any page in the portal.





Step 2: Review all addresses on the site list. Click the Update button next to a site if an address needs to be changed.

Telehealth ALLIANCE SEARCH SITE LIST			⊞ Program List		⊞ Site List		→ Logout
Status Program Active Inactive Either	Site Name City Select - City	County	₽				₽.
	‡ Classification	♦ Address	≑ :City	‡ Slate		County	
WIM Site 99	Federally Qualified Health Center	112 Lindos Dr	Seneca	SC	29872	Oconee	☑ Update
WMM Site A - Updated by Sara	Hospital	112 Lindos Dr	Seneca	SC:	29672	Oconee	S Update
WMM Site B	Hospital	112 Lindos Dr	Seneca	SC	29872	Oconee	☑ Update
WMM Site C	Rural Health Center	84 Manor Dr	Townsend	MT	59844	Broadwater	☑ Update
WMM Site D	Skilled Nursing facility	112 Lindos Drive	Seneca	SC	29872	Oconee	☑ Update
WMM Site E	Outpatient Practice	112 Lindos Dr	Seneca	sc	29672	Oconee	⊘ Update
WIM Site F	Community Mental Health Agency	PO Box 64	East Helena	MT	59635	Lewis and Clark	⊘ Update
WMM Site G	Federally Qualified Health Center	112 Lindos Dr	Seneca	SC	29872	Oconee	☑ Update
WIM Site HH	Outpatient Practice	112 Lindos Dr.	Seneca	sc	29872	Oconee	☑ Update
WIM Site II	School	112 Lindos Dr	Seneca	sc	29672	Oconee	⊘ Update
Wilm Side J	Other	112 Lindos Dr	Seneca	SC	29672	Oconee	☑ Update
WMM Side J	Community Mental Health Agency	375 E State Hwy 20	Aiken	SC	29801	Aiken	☑ Update
WIM Site ZAN	Federally Qualified Health Center	112 Lindos Dr.	Seneca	sc	29672	Oconee	⊘ Update

Records 1-13 of 13